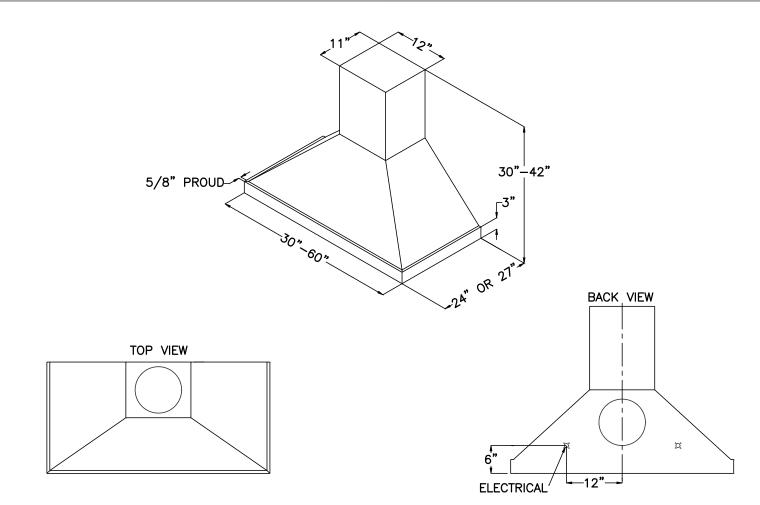
REGIS WALL MOUNT





CUSTOM SIZES AND CONFIGURATIONS AVAILABLE UPON REQUEST

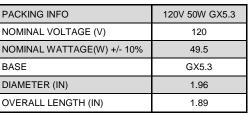
	FAN SPECIFICATIONS *OPTIONAL*				<u>H</u> *LED L
	1 FAN = 600 CFM = 6" DUCT 2 FANS = 1200 CFM =10" DUCT				PACKIN
	Phase		1~		NOMINA
	Nominal voltage	VAC	115		NOMINA
	Frequency	Hz	60		BASE
	Type of data definition		ml		DIAMET
	Valid for approval / standard		CE		OVERA
	Speed	min ⁻¹	2000		
	Power input	W	430		
	Current draw	А	3.75		
	Motor capacitor	μF	25		
	Capacitor voltage	VDB	240		
	Capacitor standard		P2 (CE)		
	Min. back pressure	Pa	100		

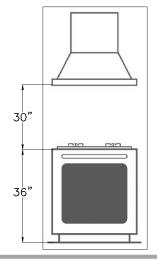
°C

40

Max. ambient temperature

HALOGEN BULB SPECIFICATIONS LED LIGHTING AVAILABLE UPON REQUEST* RECOMMENDED MOUNTING HEIGHT FOR OPTIMAL PERFORMANCE





REGIS WALL MOUNT INCLUDED WITH:

DUCT LOCATION: CENTERED TOP OR BACK *OFF-CENTERED LOCATION AVAILABLE UPON REQUST* HALOGEN LIGHTING: 2 LIGHTS 30"– 42", 3 LIGHTS 48"- 60" *ADDITIONAL LIGHTS AVAILABLE UPON REQUEST* LIGHT AND FAN SWITCHES IN HOOD: VARIABLE SWITCHES WITH OFF POSITION *REMOTE SWITCHES AVAILABLE UPON REQUEST*