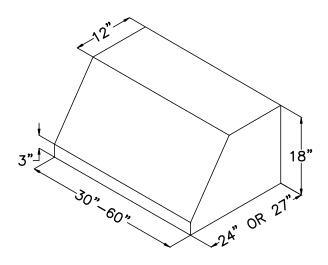
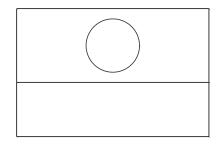
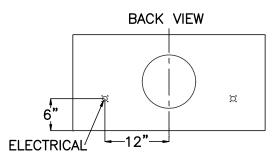
## WALL MOUNT











## \*CUSTOM SIZES AND CONFIGURATIONS AVAILABLE UPON REQUEST\*

PACKING INFO

DIAMETER (IN)

BASE

NOMINAL VOLTAGE (V)

OVERALL LENGTH (IN)

NOMINAL WATTAGE(W) +/- 10%

*OPTIONAL*		
1 FAN = 600 CFM = 6" DUCT		
2 FANS = 1200 CFM =10" DUCT		
Phase		1~
Nominal voltage	VAC	115
Frequency	Hz	60
Type of data definition		ml
Valid for approval / standard		CE
Speed	min <sup>-1</sup>	2000
Power input	W	430
Current draw	А	3.75
Motor capacitor	μF	25
Capacitor voltage	VDB	240
Capacitor standard		P2 (CE)
Min. back pressure	Pa	100
Max. ambient temperature	°C	40

FAN SPECIFICATIONS

HALOGEN BULB SPECIFICATIONS \*LED LIGHTING AVAILABLE UPON REQUEST\*

120V 50W GX5.3

120

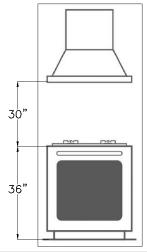
49.5

GX5.3

1.96

1.89

RECOMMENDED MOUNTING HEIGHT FOR OPTIMAL PERFORMANCE



## ELITE WALL MOUNT INCLUDED WITH:

DUCT LOCATION: CENTERED TOP OR BACK \*OFF-CENTERED LOCATION AVAILABLE UPON REQUST\* HALOGEN LIGHTING: 2 LIGHTS 30"– 42", 3 LIGHTS 48"- 60" \*ADDITIONAL LIGHTS AVAILABLE UPON REQUEST\* LIGHT AND FAN SWITCHES IN HOOD: VARIABLE SWITCHES WITH OFF POSITION \*REMOTE SWITCHES AVAILABLE UPON REQUEST\*