

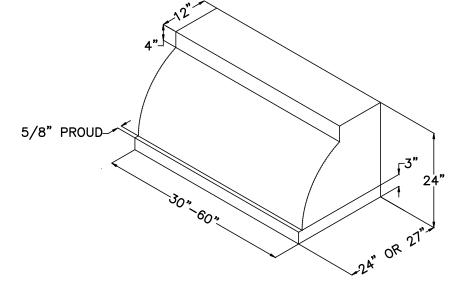
CANOPY WALL MOUNT INCLUDED WITH:

$2 \text{ FANS} = 1200 \text{ CFM} = 10^{\circ} \text{ DUCT}$			
Phase		1~	
Nominal voltage	VAC	115	
Frequency	Hz	60	
Type of data definition		ml	
Valid for approval / standard		CE	
Speed	min ⁻¹	2000	
Power input	W	430	
Current draw	А	3.75	
Motor capacitor	μF	25	
Capacitor voltage	VDB	240	
Capacitor standard		P2 (CE)	
Min. back pressure	Pa	100	
Max. ambient temperature	°C	40	

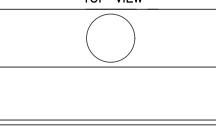
2 EANS - 1200 CEM -10" DUCT

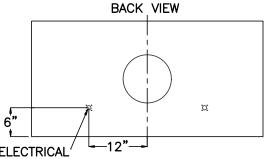
RECOMMENDED MOUNTING HEIGHT FOR OPTIMAL PERFORMANCE





6[°] 12" ELECTRICAL





36'

TOP VIEW

CANOPY

WALL MOUNT

CUSTOM S	IZES AND CONFIGURATIONS AVAILABLE UPON	REQUEST
FAN SPECIFICATIONS	HALOGEN BULB SPECIFICATIONS	RECOMM
OPTIONAL	*LED LIGHTING AVAILABLE UPON REQUEST*	FOR C
1 FAN = 600 CFM = 6" DUCT		

LED LIGHTING AVAILABLE UPON REQUEST		
PACKING INFO	120V 50W GX5.3	
NOMINAL VOLTAGE (V)	120	

PACKING INFO	120V 50W GX5.3	
NOMINAL VOLTAGE (V)	120	
NOMINAL WATTAGE(W) +/- 10%	49.5	
BASE	GX5.3	
DIAMETER (IN)	1.96	
OVERALL LENGTH (IN)	1.89	

